ReHap: AN INTEGRATED SYSTEM FOR THE HAPLOTYPE ASSEMBLY PROBLEM FROM SHOTGUN SEQUENCING DATA

Preparation of Camera-Ready Contributions to INSTICC Proceedings

Filippo Geraci, Marco Pellegrini
IIT-CNR, Via Moruzzi 1, Pisa, Italy
filippo.geraci@iit.cnr.it, marco.pellegrini@iit.cnr.it

Keywords: Haplotype Assembly Problem. Single Individual Haplotype Reconstruction. Shotgun sequencing.

Abstract:

Single nucleotide polymorphism (SNP) is the most common form of DNA variation. The set of SNPs present in a chromosome (called the haplotype) is of interest in a wide area of applications in molecular biology and biomedicine. Personalized haplotyping of (portions of/all) the chromosomes of individuals is one of the most promising basic ingredients leading to effective personalized medicine (including diagnosis, and eventually therapy). Personalized haplotyping is getting now technically and economically feasible via steady progress in shotguns sequencing technologies (see e.g. the 1000 genomes project - A deep catalogue of human genetic variations). One key algorithmic problem in this process is to solve the haplotype assembly problem, (also known as the single individual haplotyping problem), which is the problem of reconstructing the two haplotype strings (paternal and maternal) using the large collection of short fragments produced by the PCR-based shotgun technology. Although many algorithms for this problem have been proposed in the literature there has been little progress on the task of comparing them on a common basis and on providing support for selecting the best algorithm for the type of fragments generated by a specific experiment. In this paper we present Re-Hap, an easy-to-use AJAX based web tool that provides a complete experimental environment for comparing five different assembly algorithms under a variety of parameters setting, taking as input user generated data and/or providing several fragment-generation simulation tools. This is the first published report of a comparison among five different haplotype assembly algorithms on a common data and algorithmic framework. This system can be used by researchers freely at the url: http://bioalgo.iit.cnr.it/rehap/.

1 INTRODUCTION

Shotgun sequencing technology (Pop, 2004) has been key to the determination of whole genomes of several higher species, most notably homo sapiens (Istrail et al., 2004). More recently the attention has shifted from what is common among members of a species (the genome), to what is different among members of the same species, thus to the individual variations in the chromosomic content. This shift is driven by two forces. One is the importance of profiling individual genetic features for the purposed of individual genomic medicine (Crawford and Nickerson, 2005). The second force is the steady decrease in the cost of sequencing equipment that will soon render cost-effective the effort of producing complete genomic profiles of individuals versus collecting data on predefined genetic markers, for which other technologies (such as those based on micro-arrays) may

be more suitable. The first publication of a complete individual diploid human genome sequence has been announced (Levy et al., 2007) in 2007, and two individual diploid human sequences were published in 2008 (Wang and et al., 2008; Wheeler and et al., 2008). An ambitious project to determine the genetic profile of about 1200 individuals all over the world has been launched in 2008 (see. "1000 Genomes Project - A Deep Catalog of Human Genetic Variation" http://www.1000genomes.org). As for the costeffectiveness of the sequencing technology, the current aim of the research community is to attain within a few years a cost of 1000 USD per individual genome sequenced (Mardis, 2006). The cost of state-of-theart technology is decreasing (von Bubnoff, 2008), so to make the 1000 USD target a realistic one.

The role of individual genomic variations and their impact in the emergence of diseases is also at the core of the so called *Common disease common*

variation hypothesis (CDCV) (Iles, 2008), (Schork et al., 2009). The compilation of complete individual genomes including rare (or private) variants might help in predicting traits and diseases in that particular person. Thus it is important to produce accurate individual haplotype maps in a timely manner and with reduced costs.

A key component of the reconstruction pipeline is the so called "haplotype assembly" problem ((Halldórsson et al., 2004), (Zhao et al., 2007), (Bonizzoni et al., 2003)). During the fragment generation phase, depending on the precise technology used (Morozova and Marra, 2008), a large set of fragments of length in the range of 200/900 bases are read which cover with multiple overlays the (portion of) chromosome being analyzed. By the use of reference maps it is relatively easy to locate the position and orientation of such fragments in the chromosome, but not to determine the association of the fragments to the two homologous copies (paternal and maternal) of a chromosome. The haplotype assembly problem is the problem of determining the association of each fragment to one of the two homologous chromosomes and to determine the haplotype (i.e. the value of the bases in the SNP positions of the two homologous chromosomes). In absence of errors or gaps, with sufficient coverage, this problem is easily solved, however more realistic models of the problem take into account several types and sources of error/noise in the data, and in this setting the problem is much more challenging (intractable in some cases). Several algorithms and heuristics have been proposed in the literature to solve the haplotype assembly problem (see e.g. (Rizzi et al., 2002; Li et al., 2003; Panconesi and Sozio, 2004; Zhao et al., 2005; Lindsay et al., 2005; Wang et al., 2007; Cilibrasi et al., 2007; Genovese et al., 2008; Chen et al., 2008; Bansal and Bafna, 2008)).

A common feature of all these researches is that, due to lack of a common benchmark and of publicly available implementations in a unified framework, experimental comparisons among different methods are based on a narrow choice of data, parameters and algorithms. Thus, in the view of large scale haplotyping projects, when the need comes to test the available algorithms onto the set of data and parameters of a specific experiment and/or technology, the question as to the best algorithm to employ is currently not explored to the its full extent. To remedy this situation, and to provide a service to the bioinformatics community, we have developed the web-based tool (ReHap) that provides an easy to use environment for testing several algorithms, on a variety of data sets, and with a variety of parameter settings. We envision three modalities of use for our tool.

- (I) In modality (I) the user supplies as input the two testing haplotype strings and sets a series of parameters relative to the simulation of the fragment generation. The system simulates the fragmentation process, applies any number of algorithms (among the 5 methods currently supported) and is able to measure the reconstruction rate and the reconstruction time of those methods.
- (II) In modality (II) the user provides to the system a matrix of fragments and the system returns the reconstructed haplotypes. Note that in this case the reconstruction error cannot be computed by *ReHap*. However the quality of the reconstruction can be assessed by the user that has generated the fragments.
- (III) In modality (III) the user has no data yet but an hypothesis to be tested on the basic parameters of the experiment/techology to be employed. In this case *ReHap* will use data from Hapmap ((The International HapMap Consortium, 2005)) as haplotype test data. The reconstruction rate and the reconstruction time is then measured.

Modality III is interesting since in this modality *Re-Hap* can give guidance in an early critical stage of experimental design. In particular the length of the haplotypes chunks to be reconstructed, the (minimum, average) coverage of each SNP by fragments, and the error rate that can be handled in the final reconstruction phase are critical parameters to be assessed in early stage of design. Modality I and II can be useful by researchers wishing to develop new assembly algorithms (even exploiting additional private information) since *ReHap* can provide a common testing framework and a reference benchmark for the assessment of performance.

ReHap is complementary to other tools such as *Haploview* (Barrett et al., 2005), where the emphasis is on visualization and computation of statistics for haplotype data from population studies (mainly genotype data).

The paper is organized as follows. Section 2 describes the web interface and the practical use of the tool. Section 3 gives a brief self-contained description of the five reconstruction algorithms currently supported. Section 4 gives an example of the results that can be obtained with this tool.

2 FUNCTIONALITIES

ReHap allows the user to generate a SNP matrix starting from a pair of haplotypes provided by the

HapMap project (The International HapMap Consortium, 2005) (or submits his/her own data) according to some user-defined parameters. Haplotypes in (The International HapMap Consortium, 2005) came from four different populations. For each population, a number ranging from 44 to 60 of different individuals, equally divided in males and females, are available (in total 209 unrelated individuals). For each individual the two haplotypes of chromosomes 1-22 are available. For females also the haplotypes of X chromosome are available. The SNP matrix is generated according to a model similar to that proposed in (Myers, 1999), which is considered a good approximation of the actual physical process of shotgun sequencing technology. The generator allows users to select a specific chromosome, individual and population. Once selected the desired haplotype, it is possible to control many other parameters. Among them: the haplotype length, the average coverage of each haplotype, the error probability, a range specifying the length of each fragment, a range specifying the expected hamming distance of the two haplotypes, and the gaps rate. By default ReHap's parameters are set with technologically reasonable values. ReHap allows also the user to upload his/her own SNP matrix.

The generated SNP matrix (with and without errors) can be downloaded or inspected inside *ReHap*. Errors are highlighted using color codes and the correct value showed just clicking on an error basis. Besides the SNP matrix, *ReHap* also computes as a reference baseline the output of an "omniscient algorithm" (called the *baseline*) that can access the true subdivision of the fragments but still decides the imputation of SNPs based on majority.

ReHap allows the user to test and evaluate the effectiveness of four recent reconstruction algorithms: SpeedHap (Genovese et al., 2008) (a robust algorithm for individual haplotype reconstruction developed by the authors), Fast Hare (Panconesi and Sozio, 2004) (a well known algorithm in the bio-informatics community), MLF (Zhao et al., 2005), and a two-distances clustering algorithm for the MEC model (Wang et al., 2007). All methods have been re-implemented by the authors. SpeedHap has a flag to enable the use a entropic filter to break ties in the reconstruction of the haplotypes. MLF accepts as a parameter the number of trials to run before selecting the "best" haplotypes. Besides running time, for each selected algorithm Re-Hap displays the returned haplotype and highlights the reconstruction errors. Moreover a synthetic numerical evaluation of the performance of each algorithm is computed by the standard reconstruction rate. All these outputs are available when the data is generated by ReHap. When the SNP matrix is upload from the user, only the reconstructed haplotypes are returned. *ReHap* provides a contextual help for each feature of the interface, and a general help page.

3 ALGORITHMS SUPPORTED

ReHap implements five recently proposed algorithms for the haplotype assembly problem: Speedhap (Genovese et al., 2008), FastHare (Panconesi and Sozio, 2004), MLF (Zhao et al., 2005), 2D (Wang et al., 2007) and SHR (Chen et al., 2008). These five algorithm have been selected because (i) they represent different approaches to the assembly problem and (ii) they are described in the literature with sufficient detail so that accurate re-implementation is possible.

A common feature of the above cited algorithms is the use of a notion of distance similar to the standard Hamming distance to compare two fragments. When considering a certain position of the compared strings, if both character in that position are not gaps they contribute to the distance as in the case of standard Hamming distance, otherwise they do not contribute. In the following, for sake of completeness, we provide synthetic description of the implemented algorithms.

SpeedHap (Genovese et al., 2008) follows a multiphase greedy approach: it has four phases and makes choices that are optimal in a local sense. In each phase SpeedHap performs three tasks: 1) detect likely positions of errors 2) allocate fragments to the two partially built haplotype strings, and 3) build partial haplotype strings deciding via majority on ambiguous SNPs calls. The difference among the four phases is twofold: on one hand the algorithm uses knowledge built up in the previous phases, and on the other hand in passing from one phase to the next it relaxes the conditions for the decisions to be taken regarding tasks 1), 2) and 3). The aim is to be always very conservatives in the choices made so to introduce as little error as possible in the early phases. Moreover Speed-Hap (Genovese et al., 2008) solves ties in the allele determination using an entropy-based biased filter so to give priority to choices that reduce the entropy of the final solution.

Fash Hare (Panconesi and Sozio, 2004) is the oldest simple and practical heuristic algorithm for the haplotype reconstruction problem. It is widely used as a benchmark for comparisons. In a nutshell, Fast Hare works as follows: as first step the fragments of the SNP matrix are sorted so that a fragment precedes another fragment if the position of the first non-gap character of the former is lower or equal to the first

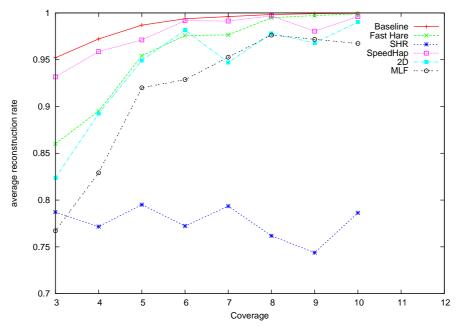


Figure 1: Reconstruction rate of 5 reconstruction algorithms and the baseline algorithm for covering in the range [3,..,10]. The other parameters are fixed: error rate 0.15 and haplotype length 250 bases. Each point is the average of 20 experiments with randomly chosen haplotype strings of Hapmap.

non-gap position of the latter. The main loop of Fast Hare consists in processing the fragments in the SNP matrix one at time according to their ordering and dividing them in two sets. The first set is initialized with the first fragment while the second set is left empty. At each iteration, from each set Fast Hare derives the consensus haplotypes. A fragment is compared to the consensus haplotypes and assigned to the set with lower distance.

The MLF algorithm (Zhao et al., 2005) is based on the well-known one-pass k-means clustering algorithm due to McQueen (McQueen, 1967). The procedure initialization consists in randomly splitting the SNP matrix in two partitions and, for each one, compute its consensus string. Then, in the main loop fragments are partitioned again in two sets according to the following procedure. Each fragment is compared with the two consensus strings and assigned to the set associated to the closest haplotype. Once all fragments are processed two new consensus strings can be computed and returned. Since this procedure performance strongly depends from the initial random partition, it is repeated a certain (large) number of times and as final result is returned the pair of consensus haplotypes that minimize the MEC (Minimum Error Correction) score.

The 2D algorithm (Wang et al., 2007) main contribution is the introduction of a notion of distance that

overcome the structural drawbacks of Hamming distance which assign distance 0 to both: two equal strings and two strings which cover two disjoint set of SNPs. The distance introduced in 2D not only gives a penalty to different characters in a certain position, but also gives a bonus to equal (not gaps) characters in a certain position. The procedure goal is to partition the rows of the SNP matrix in two partitions and works as follows: using the Hamming distance compute the two furthest fragments and initialize each partition with one of them. Each fragment is compared using the Hamming distance with the consensus strings derived from each partition. In case of tie the second distance function is used to break the tie and select the partition to which assign the fragment. The corresponding consensus haplotype is updated.

The SHR algorithm (Chen et al., 2008) uses a probabilistic framework to approach the SIH problem. Fragments in the SNP matrix are divided in two partitions according with the following procedure. At the beginning two fragments f_1 and f_2 randomly extracted from the SNP matrix are used to initialize two empty sets, Then, each fragment is compared to f_1 and f_2 and inserted in the set corresponding to the lower distance. Once all fragments are assigned to a set, the procedure computes the MEC score induced from f_1 , f_2 and the computed bipartition. Due to its probabilistic nature, the above procedure is repeated

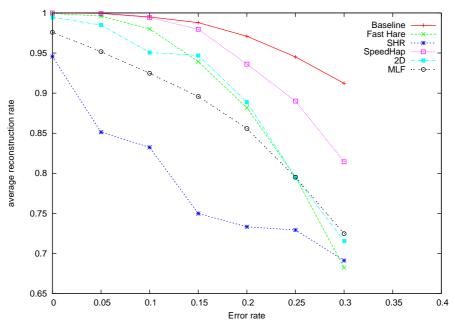


Figure 2: Reconstruction rate of 5 reconstruction algorithms and the baseline algorithm for error rates in the range [0.0,..,0.30]. The other parameters are fixed: covering 8 and haplotype length 250 bases. Each point is the average of 20 experiments with randomly chosen haplotype strings of Hapmap.

a certain number of times and as final bipartition it is selected the one with lower MEC score. At the end the consensus haplotypes are computed by majority from the final bipartition. The main contribution of this algorithm stands in the theoretical framework developed by its authors.

4 EXPERIMENTS

In this section we report on experiments in modality (III), using Hapmap data to explore relative performance in a range of possible parameter choices. We concentrate on three parameters (covering, error rate, length) and we measure the reconstruction rate of the reconstructed haplotype returned by five algorithms. The reconstruction rate is a real number in the range [0.0,..,1.0] and has value 1.0 for perfect reconstruction. We also include the outcome of the *baseline* algorithm that has access to the true association of the fragments to the two haplotype strings and decides the base call by majority vote. This algorithm is clearly useful only as a reference in simulations, as an ideal for the proper algorithms that have no access to this

information. To the best of our knowledge this is the first published report of a comparison among five different haplotype assembly algorithms on a common data and algorithmic framework.

As fragment coverage increases we expect the performance of all the algorithms also to improve. This is expectation confirmed for all algorithms, except SHR that seems unaffected. From figure 1 one can observe that for high coverage (say 10 and more) SpeedHap, Fast Hare, MLF and 2D match the baseline and are above 95% reconstruction rate, while at low coverage (3-7) Speedhap is notably more accurate and very close to the baseline.

From figure 2 one observes that increasing the error rate in the range [0.0,...,0.3] the baseline reference algorithm is also affected. This is to be expected, as the accumulation of many errors in the same SNP position makes it impossible even for the baseline method to decide correctly by majority. Speedhap although performing worse than the baseline is not far from it, and it is much better than the other 4 algorithms at high error rate, attaining a respectable reconstruction rate only 0.1 below the baseline, even with 30% of reading errors. Fast Hare MLF, and 2D perform reasonably well, better than SHR, but all four converge to the similar reconstruction rate (about 0.70-0.75) for the higher reading error situation.

From figure 3 one can observe that for the set of pa-

¹The reconstruction rate is the ratio of correctly reconstructed bases over the length of the reconstructed sequences.

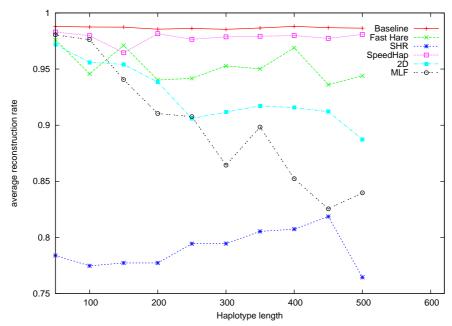


Figure 3: Reconstruction rate of 5 reconstruction algorithms and the baseline algorithm for length in the range [50,...,500]. The other parameters are fixed: error rate 0.15 and covering 8. Each point is the average of 20 experiments with randomly chosen haplotype strings of Hapmap.

rameters tested the length of the haplotype has little influence on the relative performance of the 5 algorithms w.r.t. the baseline. Speedhap, Fast hare and 2D have reconstruction rate above 90% for the range of length considered, while MLF and SHR have reconstruction rate in a lower region (0.75% - 0.85%).

5 CONCLUSIONS

The integrated framework *ReHap* for testing and comparing five different haplotype assembly algorithms is described. Our hope is that *ReHap* will help the bioinformatics community in selecting the most suitable algorithm for each specific haplotype assembly task, as large scale individual haplotyping programmes are getting momentum. This system can be accessed and used by researchers freely at the url: http://bioalgo.iit.cnr.it/rehap/ without any login requirement.

ACKNOWLEDGEMENTS

This work was supported by the European Community's Seventh Framework Programme FP7/2007-2013 under grant agreement N 223920 (Virtual Physiological Human Network of Excellence).

REFERENCES

Bansal, V. and Bafna, V. (2008). HapCUT: an efficient and accurate algorithm for the haplotype assembly problem. *Bioinformatics*, 24(16):i153–159.

Barrett, J. C., Fry, B., Maller, J., and Daly, M. J. (2005). Haploview: analysis and visualization of LD and haplotype maps. *Bioinformatics*, 21(2):263–265.

Bonizzoni, P., Vedova, G. D., Dondi, R., and Li, J. (2003). The haplotyping problem: an overview of computational models and solutions. *J. Comput. Sci. Technol.*, 18(6):675–688.

Chen, Z., Fu, B., Schweller, R. T., Yang, B., Zhao, Z., and Zhu, B. (2008). Linear time probabilistic algorithms for the singular haplotype reconstruction problem from snp fragments. In Brazma, A., Miyano, S., and Akutsu, T., editors, *APBC*, volume 6, pages 333–342. Imperial College Press.

Cilibrasi, R., van Iersel, L., Kelk, S., and Tromp, J. (2007). On the complexity of the single individual SNP haplotyping problem. *Algorithmica*. In print.

- Crawford, D. and Nickerson, D. (2005). Definition and clinical importance of haplotypes. *Annu. Rev. Med.*, 56:303–320.
- Genovese, L., Geraci, F., and Pellegrini, M. (2008). Speedhap: An accurate heuristic for the single individual snp haplotyping problem with many gaps, high reading error rate and low coverage. *IEEE/ACM Transactions on Computational Biology and Bioinformatics*, 5(4):492–502.
- Halldórsson, B. V., Bafna, V., Edwards, N., Lippert, R., Yooseph, S., and Istrail, S. (2004). A survey of computational methods for determining haplotypes. In Computational Methods for SNPs and Haplotype Inference, volume 2983 of Lecture Notes in Computer Science, pages 26–47.
- Iles, M. M. (2008). What can genome-wide association studies tell us about the genetics of common disease? *PLoS Genet*, 4(2):e33.
- Istrail, S., Sutton, G. G., Florea, L., Halpern, A. L., Mobarry, C. M., Lippert, R., Walenz, B., Shatkay, H., Dew, I., Miller, J. R., Flanigan, M. J., Edwards, N. J., Bolanos, R., Fasulo, D., Halldorsson, B. V., Hannenhalli, S., Turner, R., Yooseph, S., Lu, F., Nusskern, D. R., Shue, B. C., Zheng, X. H., Zhong, F., Delcher, A. L., Huson, D. H., Kravitz, S. A., Mouchard, L., Reinert, K., Remington, K. A., Clark, A. G., Waterman, M. S., Eichler, E. E., Adams, M. D., Hunkapiller, M. W., Myers, E. W., and Venter, J. C. (2004). Wholegenome shotgun assembly and comparison of human genome assemblies. Proceedings of the National Academy of Sciences of the United States of America, 101(7):1916–1921.
- Levy, S., Sutton, G., Ng, P., Feuk, L., Halpern, A., and et al. (2007). The diploid genome sequence of an individual human. *PLoS Biology*, 5(10).
- Li, L., Kim, J. H., and Waterman, M. S. (2003). Haplotype reconstruction from SNP alignment. In *Proceed*ings of the seventh annual international conference on Computational molecular biology, pages 207–216. ACM Press.
- Lindsay, S. J., Bonfield, J. K., and Hurles, M. E. (2005). Shotgun haplotyping: a novel method for surveying allelic sequence variation. *Nucl. Acids Res.*, 33(18):e152–.
- Mardis, E. R. (2006). Anticipating the \$1,000 genome. *Genome Biology*, 7:112+.
- McQueen, J. (1967). Some methods for classification and analysis of multivariate observations. In *Proc. of the* 5th Berkeley Symposium on Mathematical Statistics and Probability, volume 1, pages 281–297. University of California Press.
- Morozova, O. and Marra, M. A. (2008). Applications of next-generation sequencing technologies in functional genomics. *Genomics*, 92(5):255 264.
- Myers, G. (1999). A dataset generator for whole genome shotgun sequencing. In *Proceedings of the Seventh International Conference on Intelligent Systems for Molecular Biology*, pages 202–210. AAAI Press.

- Panconesi, A. and Sozio, M. (2004). Fast hare: A fast heuristic for single individual SNP haplotype reconstruction. In *WABI*, pages 266–277.
- Pop, M. (2004). Shotgun sequence assembly. *Advances in Computers*, 60:193–248.
- Rizzi, R., Bafna, V., Istrail, S., and Lancia, G. (2002). Practical algorithms and fixed-parameter tractability for the single individual SNP haplotyping problem. In *Proceedings of the Second International Workshop on Algorithms in Bioinformatics*, pages 29–43. Springer-Verlag.
- Schork, N. J., Murray, S. S., Frazer, K. A., and Topol, E. J. (2009). Common vs. rare allele hypotheses for complex diseases. *Current Opinion in Genetics & Development*, 19(3):212 219.
- The International HapMap Consortium (2005). A haplotype map of the human genome. *Nature*, 437:1299–1320.
- von Bubnoff, A. (2008). Next-generation sequencing: The race is on. *Cell*, 132(5):721 723.
- Wang, J. and et al. (2008). The diploid genome sequence of an asian individual. *Nature*, 456:60–65.
- Wang, Y., Feng, E., and Wang, R. (2007). A clustering algorithm based on two distance functions for mec model. *Computational Biology and Chemistry*, 31(2):148–150.
- Wheeler, D. and et al. (2008). The complete genome of an individual by massively parallel dna sequencing. *Nature*, 452:872–876.
- Zhao, Y., Xu, Y., Zhang, Q., and Chen, G. (2007). An overview of the haplotype problems and algorithms. *Frontiers of Computer Science in China*, 1(3):272–282.
- Zhao, Y.-Y., Wu, L.-Y., Zhang, J.-H., Wang, R.-S., and Zhang, X.-S. (2005). Haplotype assembly from aligned weighted SNP fragments. *Computational Biology and Chemistry*, 29(4):281–287.